CCESSIBI-LITY IN PUBLIC & COMMERCIAL BUILDINSS

Aritco PublicLift Access


Datasheet 2021

Aritco PublicLift Access is designed to make public and commercial buildings accessible for everyone. The lift expresses Scandinavian design and features a backlit panel and lit handlebar.

Advantages offered by Aritco PublicLift Access:

- Design, sizes and options tailored for public environments
- 'A' rated energy consumption according to VDI4707
- 95% recyclable materials
- Patented screw and nut technology (no oil that can leak)
- The lowest maintenance and operating costs on the market
- Equipped with our SmartSafety system with safety features for public environments

For more information please visit aritco.com











Aritco Lift AB Elektronikhöjden 14, Box 516 175 26 Järfälla, Sweden T: +46 (0) 8 120 401 00 E: info@aritco.com www.aritco.com Can be painted in any RAL colour from the Chart K7 classic chart (except for pearl and fluorescent colours).



GLASS2 different glass types to choose from.







FLOOR





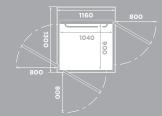




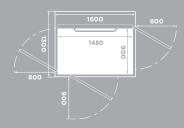




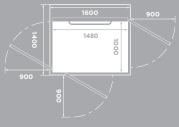




Size: $900 \times 1040 \text{ mm}$ Rated load: 250 kg / 2 pers.Wheelchair: -



Size: 900 x 1480 mm Rated load: 410, 500 kg / 5, 6 pers. Wheelchair: A or B with attendent*

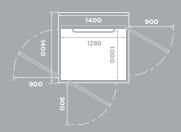


Size: 1000 x 1480 mm Rated load: 410, 500 kg / 5, 6 pers. Wheelchair: A or B with attendent*

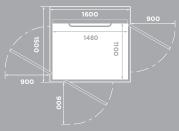


Size: 1000 x 1980 mm Rated load: 500 kg / 6 pers. Wheelchair: A or B with attendent*

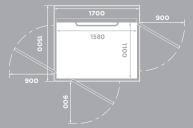
Size: 900 x 1280 mm Rated load: 410 kg / 5 pers. Wheelchair: Lone user or type A*



Size: 1000 x 1280 mm Rated load: 410 kg / 5 pers. Wheelchair: Lone user or type A*



Size: 1100 x 1480 mm Rated load: 410, 500 kg / 5, 6 pers. Wheelchair: A or B with attendent, adjacent entry*



Size: 1100 x 1580 mm Rated load: 500 kg / 6 pers. Wheelchair: A or B with attendent,

TOP HEIGHT

ımum mm



INSTALLATION

Recessed installation

Installed directly on the floor with 50 mm ramp



Power supply:

TYPE OF LIFT

intended for installation in public envi-ronments.





DRIVE SYSTEM

TRAVEL HEIGHT

3000 <u>llimeter</u>

CONTROL FROM CARRIER CONTROL PANEL

Hold to run - press and hold For installations outside Europe

One touch operation (press one time)



WARRANTY



COMPLIANCE

European Machine directive 2006/42/EC